Before using the product, please check the guide pages at the front of this catalog.

https://www.daikinpmc.com/en/ For latest information, PDF catalogs and operation manuals

Features

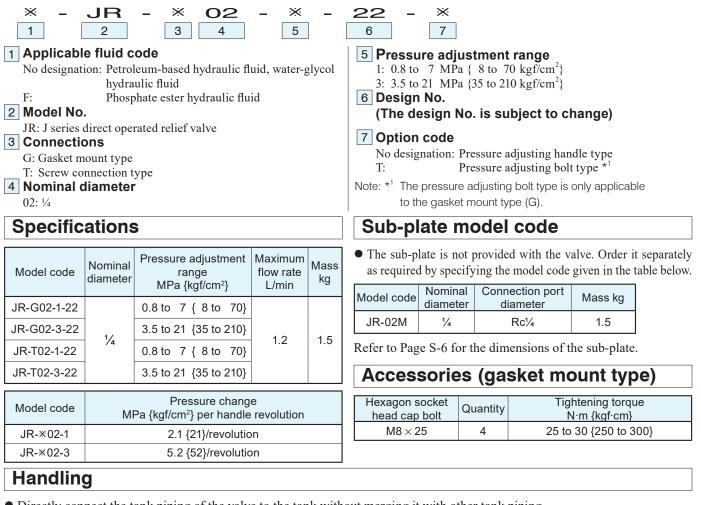
Direct Operated Relief Valve (for Remote Control)



JIS graphic symbols for hydraulic system

• These valves are used for remotely controlling the pressure by connecting to the vent port of pilot operated pressure control valves such as relief valves and reducing valves.

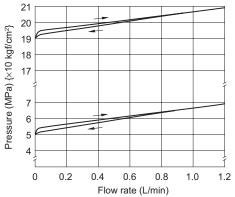
Nomenclature



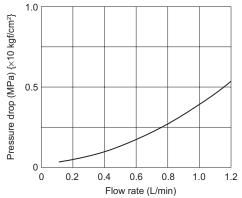
- Directly connect the tank piping of the valve to the tank without merging it with other tank piping.
- Since excessive internal volume of the pilot piping may lead to vibration, use steel pipes with an inner diameter of 4 mm maximum and with thick walls for this piping.

Performance curves (viscosity: 32 mm²/s {cSt})

Flow rate - Pressure characteristics

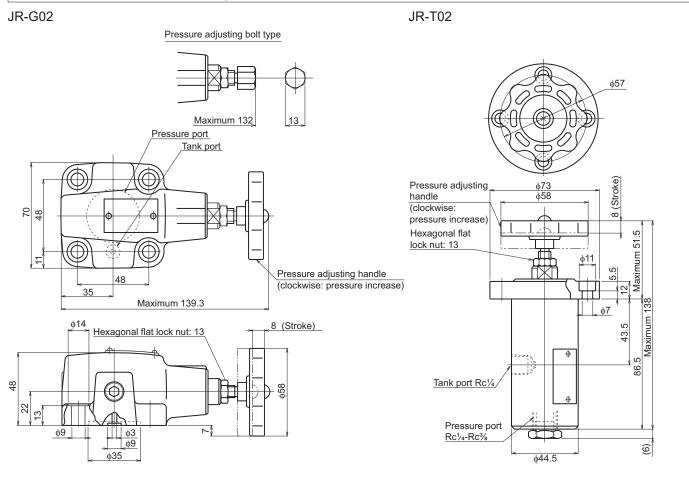


Pressure drop characteristics (with the handle fully open)



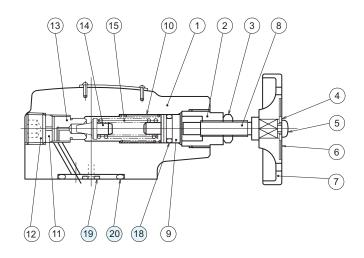
Internet https://www.daikinpmc.com/en/ For latest information, PDF catalogs and operation manuals

External dimension diagram



Sectional structural diagram

JR-G02



Sealing part table

Part No.	Name	Quantity	Model/part specifications	
			JR-G02	JR-T02
18	O-ring	1	JIS B 2401 1AP11	JIS B 2401 1AP11
19	O-ring	1	JIS B 2401 1BP6	-
20	O-ring	1	JIS B 2401 1BG30	-

JR-T02

